Recognising faces but not traits:

Accurate personality judgment from faces is unrelated to superior face memory

Running head: Unrelated face and trait recognition

Liam Paul Satchell*a

Josh P Davis^b

Eglantine Julle-Danière^c

Nina Tupper^d

*Corresponding author.

Paul Marshmane

Can be contacted at: liam.satchell@winchester.ac.uk, University of Winchester, Sparkford Road, Winchester, Hampshire, UK, SO22 4NR

^a Department of Psychology, University of Winchester
 ^b Department of Psychology, Social Work and Counselling, University of Greenwich
 ^c Department of Psychology, University of Portsmouth
 ^d Department of Clinical Psychological Sciences, Maastricht University

^e Department of Sports and Exercise Science, University of Portsmouth

- 2 Acknowledgements: We would like to thank Diandra Bretfelean for their assistance with material
- 3 preparation and data collection.
- 4 This study received no specific financial support.

6 Author notes:

1

5

- 1 The data for this research can be found on the Open Science Framework, here;
- 2 https://osf.io/crjyf/?view_only=c460b4a12895481d8a6ae31e7855e3e6

4 This study was not pre-registered.

5

- 6 Author contributions were as follows: LS led study conceptualisation. Study methodology was
- 7 designed by LS, JD, EJD, NT and PM. Extant face memory data collection was led by JD. Data
- 8 collection for this study was conducted by LS, EJD and NT. Software for personality and self-selected
- 9 photograph collection was designed by NT and PM. Data analysis was conducted by LS. First draft
- was written by LS. Substantial editing was contributed from JD, NT and EJD.

1 2 **Recognising faces but not traits:** 3 Accurate personality judgment from faces is unrelated to superior face memory 4 5 **Abstract** 6 It is suggested that accurate personality judgments of faces are driven by a morphological 7 'kernel of truth' from face shape. We hypothesised that this relationship could lead to those with better face identification ability being better at personality judgments. We investigated the 8 9 relationship between face memory, face matching, Big Five personality traits, and accuracy in recognising Big Five personality traits from 50 photographs of unknown faces. In our sample (n =10 792) there was overall good (but varying) face memory and personality judgment accuracy. However, 11 12 there was convincing evidence that these two skills do not correlate (all r < .06). We also replicate the 13 known relationship between extraversion and face memory ability in the largest sample to date. 14 **Keywords** 15 16 Personality judgment; Kernel of Truth; Face memory; Face perception 17 18 19 20 21 22 23

2

3

4

5

6

7

8

9

10

11

12

13

14

15

16

17

18

19

20

21

22

23

24

25

Recognising faces but not traits:

Accurate personality judgment from faces is unrelated to superior face memory

Introduction

A growing body of research studies individuals known as 'super-recognisers' (e.g., Bobak, Bennetts, Parris, Jansari, & Bate, 2016; Bobak, Hancock, & Bate, 2016; Davis, Lander, Evans, & Jansari, 2016; Russell, Duchaine, & Nakayama, 2009). These individuals are classified by their exceptionally good accuracy at recognising the faces of people they have not met, compared to the poor face recognition and face matching of people in general (Megreya & Burton, 2008). Elsewhere, research has demonstrated that personality traits can be recognised from photographs of faces (Borkenau, Brecke, Möttig & Paelecke, 2009; Gordon & Platek, 2009; Gosling, Augustine, Vazire, Holtzman, & Gaddis, 2011; Naumann, Vazire, Rentfrow, & Gosling, 2009). The 'accuracy' (the relationship between self-reported and other-judged personality traits) of such judgments has been explained by the 'kernel of truth' hypothesis (Berry, 1990; Penton-Voak, Pound, Little, & Perrett, 2006), which suggest that face biometrics are indicative of personality. Recent work by Kocsor and Bereckei (2017) has shown that perceptions of an unknown individual's traits is related to previously defined associations between face shape and disposition. In other words, individuals learn to link socially relevant information (i.e., judgements of personality traits) to face shapes and then project that social information onto new people they encounter whose face shapes are similar to those they have seen before. This is particularly interesting because face shapes are also relevant information for accurate recognition (memory and matching) of faces. If those with superior face memory are adept at recognising face shapes, and the personality trait recognition is supposedly supported by face shape, then this would suggest an association between these two skills. This current study investigates this previously unstudied relationship in order to understand if these two-person perception skills are complementary, unique, or unrelated.

1	Individual differences in face recognition. Individual differences paradigms suggest that
2	most abilities vary across the population, so that few individuals perform exceptionally poorly or well
3	at a task and most perform somewhere in between. We can see this in face recognition where some
4	individuals with no known brain damage have notably poor face recognition accuracy (so called face-
5	blindness or developmental prosopagnosia) and some individuals can be identified as face super-
6	recognisers (e.g. Russell et al., 2009). Face recognition is a term that encompasses both the ability to
7	remember previously seen faces and the ability to identify two images of faces as belonging to the
8	same person. The variability in face recognition ability is associated with many factors, including face
9	processing style (e.g. holistic vs. feature-based processing; e.g. DeGutis, Wilmer, Mercado, & Cohan,
10	2013; Richler, Cheung, & Gauthier, 2011; Wang, Li, Fang, Tian, & Liu, 2012), age (Germine,
11	Duchaine, & Nakayama, 2011) and sex (Sommer et al., 2013). It is heritable (Willmer et al., 2010;
12	Zhu et al., 2010) and there is evidence of genetic facial recognition specificity (Shakeshaft & Plomin,
13	2015). When examining individual differences, face memory and matching abilities relate to the
14	personality trait of extraversion (Lander & Poyarekar, 2015; Li, Tian, Fang, Xu, Li & Liu, 2010) and
15	social anxiety (Davis et al., 2011; Megreya & Bindemann, 2013; however see also Bobak,
16	Pampoulov, & Bate 2016). There is also some evidence that super-recognition may be a unique skill,
17	in that super-recognition may not co-occur with other cognitive skills (Bobak, Bennetts, Parris,
18	Jansari & Bate, 2016). For example, super-recognisers do not demonstrate superior recognition or
19	memory for objects. Additionally, while some individuals working in forensic settings possess
20	exceptional face matching skills with no known superior memory for faces (White et al., 2015; see
21	White, Norell, Phillips, & O'Toole, 2017 for a review), others with outstanding face memory perform
22	relatively poorly at face matching (e.g. Davis et al., 2016).
23	Accurate face recognition supported by face shape. Those who have notably good face
24	recognition ability (super-recognisers) can excel in surveillance roles, especially in making suspect
25	identifications from CCTV footage (Davis et al., 2016; Robertson, Noyes, Dowsett, Jenkins, &
26	Burton, 2016). CCTV footage is often poor quality and it is notable that super-recognisers retain a

strong identification rate when dealing with low resolution images of 15-year old degra	aded familiar
faces (Davis et al., 2016). It is important to note that degraded images do not contain de	etailed face
features, suggesting that super-recognisers use holistic mechanisms to process general f	face shape
more than features of the face (see also Russell et al., 2009). This suggestion is supported	ted by face
processing research (DeGutis et al., 2013; Ellis, Shepherd & Davies, 1979; Megreya &	Bindemann,
2009). Because these same facial features are those implicated in the 'kernel of truth' h	nypotheses of
personality trait recognition (detailed below), it is possible that the style of face process	sing used by
super-recognisers could benefit them in recognising personality traits. If super-recognis	sers are being
used in surveillance roles, and such roles could include asking security personnel to det	tect impending
criminal incidents (Troscianko et al., 2004), then it is of interest to know if super-recog	gnisers are
advantaged in detecting personality traits. As superior face memory and matching do no	ot always co-
occur, tests measuring each skill were included in the current study.	
Individual differences in personality judgment accuracy. There is a long his	story of
research demonstrating that people can make accurate personality judgments with limit	ted previous
research demonstrating that people can make accurate personality judgments with limit interaction (Albright, et al., 1988; Back, Schmukle, & Egloff, 2010; Funder, 1980; 2012)	-
	2; Kenny &
interaction (Albright, et al., 1988; Back, Schmukle, & Egloff, 2010; Funder, 1980; 2012	2; Kenny & dern age of
interaction (Albright, et al., 1988; Back, Schmukle, & Egloff, 2010; Funder, 1980; 2012 Albright, 1987; Levesque & Kenny, 1993; Molen et al, 2017; Vazire, 2010). In the mod	2; Kenny & dern age of s based on
interaction (Albright, et al., 1988; Back, Schmukle, & Egloff, 2010; Funder, 1980; 2012; Albright, 1987; Levesque & Kenny, 1993; Molen et al, 2017; Vazire, 2010). In the modonline interaction and social media, people increasingly perform their first impressions	2; Kenny & dern age of s based on has been an
interaction (Albright, et al., 1988; Back, Schmukle, & Egloff, 2010; Funder, 1980; 2012; Albright, 1987; Levesque & Kenny, 1993; Molen et al, 2017; Vazire, 2010). In the mod online interaction and social media, people increasingly perform their first impressions photographs of faces (Vazire & Gosling, 2004; Naumann et al., 2009). With this, there	2; Kenny & dern age of s based on has been an Carré &
interaction (Albright, et al., 1988; Back, Schmukle, & Egloff, 2010; Funder, 1980; 2012; Albright, 1987; Levesque & Kenny, 1993; Molen et al, 2017; Vazire, 2010). In the modonline interaction and social media, people increasingly perform their first impressions photographs of faces (Vazire & Gosling, 2004; Naumann et al., 2009). With this, there increase in the psychological study of these first impressions (Borkenau, et al., 2009; Control of the contr	2; Kenny & dern age of s based on has been an Carré & Generally,
interaction (Albright, et al., 1988; Back, Schmukle, & Egloff, 2010; Funder, 1980; 2012; Albright, 1987; Levesque & Kenny, 1993; Molen et al, 2017; Vazire, 2010). In the modonline interaction and social media, people increasingly perform their first impressions photographs of faces (Vazire & Gosling, 2004; Naumann et al., 2009). With this, there increase in the psychological study of these first impressions (Borkenau, et al., 2009; Commick, 2008; Carré, et al., 2009; Gordon & Platek, 2009; Gosling, et al., 2011).	2; Kenny & dern age of s based on has been an Carré & Generally,
interaction (Albright, et al., 1988; Back, Schmukle, & Egloff, 2010; Funder, 1980; 2012; Albright, 1987; Levesque & Kenny, 1993; Molen et al, 2017; Vazire, 2010). In the mode online interaction and social media, people increasingly perform their first impressions photographs of faces (Vazire & Gosling, 2004; Naumann et al., 2009). With this, there increase in the psychological study of these first impressions (Borkenau, et al., 2009; Commick, 2008; Carré, et al., 2009; Gordon & Platek, 2009; Gosling, et al., 2011). Comparticipants in these studies show good accuracy at detecting the 'Big Five' personality	2; Kenny & dern age of s based on has been an Carré & Generally, y of targets
interaction (Albright, et al., 1988; Back, Schmukle, & Egloff, 2010; Funder, 1980; 2012; Albright, 1987; Levesque & Kenny, 1993; Molen et al, 2017; Vazire, 2010). In the mode online interaction and social media, people increasingly perform their first impressions photographs of faces (Vazire & Gosling, 2004; Naumann et al., 2009). With this, there increase in the psychological study of these first impressions (Borkenau, et al., 2009; Commick, 2008; Carré, et al., 2009; Gordon & Platek, 2009; Gosling, et al., 2011). Oparticipants in these studies show good accuracy at detecting the 'Big Five' personality from observing photographs of unknown faces (e.g. Naumann et al., 2009).	2; Kenny & dern age of s based on has been an Carré & Generally, y of targets ented with
interaction (Albright, et al., 1988; Back, Schmukle, & Egloff, 2010; Funder, 1980; 2012; Albright, 1987; Levesque & Kenny, 1993; Molen et al, 2017; Vazire, 2010). In the mode online interaction and social media, people increasingly perform their first impressions photographs of faces (Vazire & Gosling, 2004; Naumann et al., 2009). With this, there increase in the psychological study of these first impressions (Borkenau, et al., 2009; Commick, 2008; Carré, et al., 2009; Gordon & Platek, 2009; Gosling, et al., 2011). Oparticipants in these studies show good accuracy at detecting the 'Big Five' personality from observing photographs of unknown faces (e.g. Naumann et al., 2009). The methodology of these studies is relatively consistent. Participants are present	2; Kenny & dern age of s based on has been an Carré & Generally, y of targets ented with es relevant to

1 accuracy is known to naturally vary across the population. As is the case with an individual's ability 2 for face memory, personality judgment accuracy is known to be affected by the judge's age (Boshyan, 3 Zebrowitz, Franklin, McCormick, & Carré, 2013), personality (Christiansen, Wolcott-Burnam, Janovics, Burns, & Quick, 2005; Wall, Taylor, & Campbell, 2016), and their ability to create context 4 5 for personality in interactions (Letzring, 2008). Currently, little is known as to which factors may 6 enable some people to become a 'good judge' (Funder, 2012) of personality. This current study will 7 investigate superior face recognition as a potential correlate. 8 Accurate personality judgments supported by face shape. Given that judgments of faces can be accurate, researchers formed the 'kernel of truth' hypothesis (Berry, 1990; Penton-Voak et al., 9 10 2006). This theory suggests that, if one only needs to see a face to form an accurate personality 11 judgment, then faces should contain fundamental structural information indicative of personality 12 traits. For example, Penton-Voak et al. (2006) observed that hormones such as testosterone and 13 cortisol, growth hormone, and oestrogen have been considered to relate to both face shape and behaviour. Carré, McCormick, and Mondloch (2009) specifically suggest that accurate judgments of 14 aggression from another person's face are supported by this mechanism. For their hypothesis, they 15 16 combined previous literature finding a relationship between face shape and testosterone, and between 17 testosterone and aggression, to suggest judgments are driven by a mutual hormone mechanism. There is currently not the evidence base to suggest any clear hormonal system that would affect both facial 18 19 morphology and common personality traits (such as the Big Five). However, research using facial 20 composites has shown that personality can be accurately inferred from faces created from the average face of high and low scoring Big Five trait people (Little & Perrett, 2007), and that internal facial 21 22 features are particularly important for these judgments (Kramer & Ward, 2010). There is also a broad previous literature that argues that face morphometry (e.g., face width-23 24 to-height measurements) is related to accurate trait judgments (Haselhuhn & Wong, 2011; Jia, Lent, & Zeng, 2014; Ma, Xu, & Luo, 2015; Rule, Krendl, Ivcevic, & Ambady, 2013; Stirrat & Perrett, 2010; 25

Wong, Ormiston, & Haselhuhn, 2011; Zilioli et al., 2015) and is a signal of an individual's internal

1	state (Geniole, Denson, Dixson, Carré, & McCormick, 2015; Hehman, Leitner, Deegan, & Gaertner,
2	2013; Lefevre, Lewis, Perrett, & Penke, 2013; Stirrat & Perrett, 2012; Whitehouse et al., 2015).
3	However, this literature is not without critique, and there are different social perception findings using
4	similar methodology (Deaner, Goetz, Shattuck, & Schnotala, 2012; Efferson & Vogt, 2013; Gómez-
5	Valdés et al, 2013; Özener, 2012) or varying the standard experimental materials of static, face-on,
6	photographs of faces (Hehman, Flake, & Freeman, 2015; Kosinksi, 2017; Sanchez-Pages, Rodriguez-
7	Ruiz, & Turiegano, 2014; Todorov & Porter, 2014). Much more work needs to be conducted to
8	understand the relationship between facial morphometry, personality traits and social perception.
9	Understanding the role of the perceiver's ability to recognise faces would assist this developing area.
10	In summary, this extant literature suggests that personality judgments from photographs of
11	faces can be accurate and that these judgments could be driven by biometric facial structures or
12	features, the same features that those who are better at face memory may more readily identify (see
13	above).
14	Current study. The current study brings together the research on individual differences in
15	face recognition (memory and matching) and personality trait judgment accuracy. We ask three main
16	questions. First, in an attempt to replicate previous research in a larger sample, do Big Five
17	personality traits relate to individual differences in face recognition (both face memory and face
18	matching)? Second, do Big Five personality traits relate to individual differences in personality
19	judgment accuracy? And third, does a heightened ability to recognise faces correlate with a
20	heightened ability to recognise these traits in others? From the 'kernel of truth' hypothesis we would
21	predict that these two abilities would positively correlate.
22	
23	Method

24

25

26

Ethical approval was obtained for the target and the participant data collection phases. Targets volunteered their self-selected photographs on a custom website. They gave informed consent before submitting their photograph and their personality data. Ethical permission was obtained from the

- 1 University of Portsmouth's Science Faculty Ethics Committee, with the approval code SFEC-2016-2 092. The face recognition data collected prior to the current project was approved by the University of 3 Greenwich's Research Ethics Committee. Both institutions approved the collection of person judgment data using these materials. The data used in this study can be found on the Open Science 4 5 Framework; https://osf.io/y8kru/ 6 Participants. All participants provided informed consent before participating. We had no 7 expectations of a size of effect, given the lack of previous research. We intended to recruit at least N= 8 175 so as to be adequately powered to detect the average effect size in social and personality psychology (r=.21, Richard, bond & Stokes-Zoota, 2003). We did not set an upper limit on our 9 10 sample size, instead we accepted response to the study for 1 month (July 2017). We recruited our 11 sample from a database of over 80,000 individuals, who had previously engaged with face processing 12 tests (see below) and stated that they would be interested in participating in future research. This 13 database was used because it allowed access to a large sample that would vary in face recognition ability, including individuals classified as super-recognisers. Emails were sent to a random subset of 14 15 the database (4,140 individuals) asking them to take part in a 'selfie' judgment study. Of those 16 contacted, 864 took part in the study, however 72 participants had incomplete person judgment data 17 for analysis. This left a final sample of 792 participants (M_{Age} = 33.55, SD_{Age} = 10.15, Female = 476). This 'overpowers' our study looking for r=.21 and enables to demonstrate small effects, if present. 18 19 Materials.
 - Extant face memory data. Participants had previously completed the face processing measures used in this study as part of unpublished research. They provided permission to access scores. All had originally completed a fun, 14-trial, anonymous, Could you be a super-recogniser?

 Test linked to media reports about the ability. On completion, they were invited to contribute to online research, which included the Cambridge Face Memory Test: Extended (Duchaine & Nakayama, 2006, Russell et al., 2009); the Glasgow Face Matching Test (short version: Burton, White & McNeil, 2010), and two pilot tests (a bespoke Mooney Face and Guitar Recognition tests) not analysed here.

21

22

23

24

25

1	Cambridge Face Memory Test: Extended (CFMT+) (Russell et al., 2009): The CFMT+ is an
2	extended 102-trial version of the CFMT (Duchaine & Nakayama, 2006). Participants are first
3	familiarised with six white-Caucasian male targets, and the test consists of four increasingly difficult
4	sections. The extended section contains heavily degraded images with larger variations in facial
5	expressions and viewpoints and increases in distractor repetitions, all designed to promote holistic
6	facial processing, and to better discriminate between good and exceptional participants.
7	Most previous research has employed the CFMT+ to assign participants to categorical 'super-
8	recogniser' or control groups. Here we principally analyse the data using the participant's raw score
9	(to avoid reducing variance with categorical data). However, in line with precedent in using the
10	CFMT+, we create groups of 'super-recognisers' and controls based on further analysis. Bobak, et al.
11	(2016) suggested that the super-recogniser scores should be categorised at 95/102 as two standard
12	deviations above their mean ($M = 70.72$, $SD = 12.32$). In our sample, overall mean accuracy was far
13	higher than in most studies ($M = 83.85$, $SD = 10.47$, Min = 46, Max = 102, see figure 1), perhaps
14	unsurprising due to our participants self-selecting to take part in super-recognition research. For
15	analysis of the CFMT+ we use i) the raw scores, ii) 'corrected' scores (to normalise the skewed
16	distribution by raising the scores to the power of three) and iii) compare categories of super-
17	recognisers (by Bobak et al's above 95/102 criteria, $n=106$) with a control group ($n=289$) who
18	performed within Bobak et al.'s normal range ($58 \le score \le 83$).
19	[Insert Figure 1 here]
20	Glasgow Face Matching Test (GFMT) (short version: Burton et al., 2010). This self-paced,
21	standardised face matching test consists of 40 pairs of simultaneously presented white-Caucasian
22	faces in greyscale. Half the trials are matched (i.e., simultaneously show two different photos of the
23	same person), and half mismatched (i.e., simultaneously show two different photos of different
24	persons who look alike). Participants respond 'same' (20 faces) if they believe the photos to be a
25	match, or 'different' (20 faces) if they believe the photos to be a mismatch. Burton et al. published
26	normalised GFMT scores ($n = 194$; $M = 81.2\%$ [raw score of 32.48], $SD = 9.7$). As with the CFMT+,
	10

1 our sample scored quite highly (using raw scores; M = 37.01, SD = 2.42, Min = 27, Max = 40, see figure 2). Again, following the extant analyses of the GFMT, we analyse our data using i) raw GFMT 2 3 scores, ii) 'normalised' GFMT scores (raw scores raised to the power of three) and iii) we compare 'super-recognisers' (those who scored 100%, n=103) with a control group who performed within 4 5 Burton et al.'s normal range $(28 \le score \le 36, n= 264)$. 6 [Insert Figure 2 here] 7 Targets' self-selected photographs. The photographs of the individuals who acted as targets 8 for the personality judgments were gathered through an online 'Selfies for Science' campaign. The targets were asked to provide a self-selected photograph of themselves in any context as long as the 9 10 photograph i) contained only the target and no other persons and ii) was a direct photograph of their 11 face, from the front. These criteria allow many possibilities for targets to express their individuality in 12 the photographs, perhaps helping participants judge their traits (increasing the 'availability' [Funder, 13 2012] of their traits). A total of 50 targets provided a photograph that met these criteria (Female=44, Male= 6 and M_{Age} = 26.6, SD_{Age} = 9.35). The targets also completed the brief 10 item Big Five 14 Inventory (Rammstedt & John, 2007) when submitting their photograph. Rammstedt and John (2007) 15 16 highlight good test-retest reliability and self-other agreement on the BFI-10. As others have noted, 17 using short form measures have limitations, such as losing nuance in trait reporting (Smith, McCarthy, & Anderson, 2000). This brief measure of traits was used for efficiency of data collection to maximise 18 19 responding. 20 The targets stated the extent to which they strongly agreed (5) to strongly disagreed (1) that statements described them. The aggregate response to the traits were retained for analysis 21 22 (Conscientiousness: M = 3.70, SD = 0.92, Agreeableness: M = 3.33, SD = 1.20, Neuroticism: M =3.24, SD = 1.00, Openness: M = 3.76, SD = 0.93, Extraversion: M = 3.49, SD = 0.98). 23 24 **Procedure.** After consenting to take part in the judgment study, participants firstly selfassessed their own personality using the 10 item Big Five inventory, analysed in the same manner as 25 above (giving self-rated scores of Conscientiousness: M = 3.61, SD = 0.84, Agreeableness: M = 3.24, 26

1 SD = 0.86, Neuroticism: M = 2.89, SD = 1.02, Openness: M = 3.80, SD = 0.89, Extraversion: M = 0.802 2.98, SD = 1.03). 3 Secondly the participants were presented with the 50 self-selected target photographs. For each photo, participants provided a single, socially-relevant judgment of each of the Big Five 4 personality traits using five-point rating scales. They were asked: "In general, do you think this person 5 6 is often..." Organised-Disorganised (i.e. Conscientious), Friendly-Unfriendly (i.e. Agreeableness), 7 Anxious-Calm (i.e. Neuroticism), Creative-Not Creative (i.e. Openness) and Extraverted-Introverted 8 (as this definition reflects lay understanding). 9 **Analysis.** To compute a measure of personality judgment accuracy, we calculated 10 'idiographic' correlations (Kolar, Funder, & Colvin, 1996) between participants' trait judgments of 11 the target photos and the targets' self-assessments of their own personality traits (see Brand & 12 Bradley, 2012; Hirschmüller, Egloff, Schmukle, Nestler, & Back, 2015; Kolar et al., 1996; Monin & 13 Oppenheimer, 2005; Satchell, Morris, Akehurst, & Morrison, 2017). Thus, each individual participant 14 will have an accuracy score (derived by Pearson r correlation) between r = 1 (linear accuracy; i.e., 15 more extraverted individuals are rated as more extraverted) to r = -1 (linear inaccuracy; more 16 extraverted individuals are rated as more introverted), with r = 0 indexing no relationship between 17 traits and ratings. Calculating accuracy in this way allows us to describe study performance at the 18 participant level (thus 'idiographic'). This avoid the issue of overestimating sizes of accuracy effects 19 by using a large sample's average (see Monin & Oppenheimer, 2005) whereby a 'wisdom of crowds' 20 effect would make sample-wide accuracy appear better than it is for many of our 792 participants. Further, idiographic accuracy values are necessary for testing our research question, as we can relate 21 22 each participants' personality judgment accuracy to their own personality traits and their face recognition ability. 23 24 Trait judgment accuracy was tested against zero in a one sample t-test to demonstrate if accuracy is meaningfully above chance levels. These trait judgment accuracy ratings were then 25

- 1 correlated with face recognition accuracy, and the participants' personality traits for analysis (with analysis based on non-zero overlap of 95% CI Pearson's *r*).
 - Results.

12

13

14

15

16

17

18

19

20

21

22

- Participant traits and face recognition. The participant performance on the face matching 4 5 (GFMT) and face memory (CFMT+) tasks was correlated (r= .45 95% CI [.39, .52]). The correlations 6 between participant personality traits and their scores on the face processing tests are depicted in 7 Table 1. Overall, there was only evidence that extraversion related to scores on the CFMT+. No other 8 personality traits correlated with face processing. This pattern of results was the same when analysing 9 the data with Pearson's r and Spearman's ranked correlations and was maintained even when 10 transforming the skewed face recognition tests to normal distributions. There was no convincing scale 11 evidence of a general relationship between personality and face recognition.
 - To fully investigate the differences between super-recognisers and a typical population on personality traits, we computed more statistically liberal comparisons between classifications of participants. A series of independent-measures t-tests, with effect sizes measured using Cohen's d (hereafter d), comparing the personality traits of super-recognisers with average-ability face memorisers all showed non-notable effects (all $t \le 1.58$, $d \le .18$). Super-matchers did not differ from average-ability face matchers in self-reported personality (all $t \le 1.22$, $d \le .14$). Finally, a created group (n = 35), who excelled at both face memory and matching, did not differ in personality from participants meeting average-ability criteria on both tests (n = 134, all $t \le 1.52$, $d \le .29$).
 - Taken together, these results make a convincing case that super-recognisers do not differ from the general population on personality traits. There was evidence of a weak, but present relationship between extraversion and face recognition across the population.

Table 1.

Correlations [95% CI] between the face processing tests and the Big Five personality traits of participants

Face Processing Tests

	Raw sc	<u>cores</u>	Transformed-to-	normal scores
Personality Trait	CFMT+	GFMT	CFMT+ ³	GFMT ³
Pearson's r correlat	ions			
Conscientiousness	.02 [06, .09]	.04 [04, .11]	.02 [05, .09]	.04 [03, .11]
Agreeableness	02 [09, .05]	06 [12, .01]	02 [09, .05]	06 [13, .02]
Neuroticism	05 [13, .03]	.00 [06, .07]	05 [12, .03]	.01 [06, .08]
Openness	.05 [03, .11]	.01 [0608]	.05 [03, .12]	.02 [05, .09]
Extraversion	.13 [.05, .20]	.02 [06, .10]	.12 [.05, .19]	.03 [05, .11]
Spearman's ranked	correlations			
Conscientiousness	.02 [05, .09]	.04 [03, .10]	.02 [05, .09]	.04 [04, .11]
Agreeableness	02 [09, .07]	05 [12, .02]	02 [09, .06]	05 [12, .03]
Neuroticism	05 [12, .03]	.00 [07, .07]	05 [12, .02]	.00 [07, .07]
Openness	.05 [03, .11]	.03 [04, .10]	.05 [02, .11]	.03 [04, .09]
Extraversion	.12 [.05, .18]	.04 [03, .11]	.12 [.04, .19]	.04 [04, .12]

Bold indicates non-zero overlap of 95% CI

The skewness for the raw scores of CFMT+ (-.92) and GFMT (-1.14) was reduced by raising the raw scores to the power of three. This changed the skewness for CFMT+³ (-.36) and GFMT³ (-.75)

1 2

3

4

5

6

7

8

9

10

Personality trait judgment accuracy. Histograms depicting participants' accuracy at judging each Big Five personality trait are depicted in Figure 3. Participants were least accurate at detecting Agreeableness, with some evidence of inaccuracy (M = -.03, SD = .13, t(791) = -5.93, d = .21). Participants showed better accuracy at detecting Neuroticism (M = .05, SD = .13, t(791) = 11.44, d = .41) and Extraversion (M = .05, SD = .11, t(791) = 13.04, d = .46). However, there was generally stronger evidence that participants could recognise Conscientiousness (M = .18, SD = .12, t(791) = 41.41, d = 1.47) and Openness (M = .14, SD = .12, t(791) = 33.05, d = 1.17). Overall, this shows that

participants were generally accurate at recognising some of the Big Five traits, with sufficient

14

variability to relate these individual differences to other individual differences measures in this study.

1	[Insert Figure 3 here]
2	There was no noteworthy evidence that participants' own personality traits affected their trait
3	judgment accuracy. The largest absolute correlation between any participant trait and any trait
4	judgment accuracy was the negative relationship between participant Conscientiousness and
5	Conscientiousness judgment accuracy ($r(791) =11, 95\%$ CI [18,04]).
6	Participants were not consistent in their ability to recognise the different traits, highlighted in
7	a notably small intraclass correlation coefficient (ICC = .06 CI [05, .16]). Only one participant met
8	potential criteria for 'super-trait-judgment-recognition' (using Z scores ≥ 2.00 as our criteria) in more
9	than one trait domain (judging Conscientiousness and Agreeableness). A total of 68 participants
10	(8.6% of sample) met these criteria for super-recognising a single trait judgment domain but no
11	others.
12	Trait judgment accuracy and face recognition accuracy. There was no evidence that any of
13	the trait judgment accuracy values correlated with participant face processing test scores (see Table
14	2). There was no evidence of any correlations when the raw scores were correlated with both
15	Pearson's and Spearman's ranked correlations, nor was there any evidence when 'normalised'
16	distributions were used for analysis.
17	We conducted independent-measures t-tests comparing CFMT+ super-recognisers with
18	average-ability face memorisers (all $t \le 0.86$, $d \le .10$), GFMT super-matchers with average-ability
19	face matchers (all $t \le 1.43$, $d \le .17$), and those who met both tests' criteria with participants meeting
20	average-ability criteria (all $t \le 1.55$, $d \le .30$) on trait judgement accuracy. All tests demonstrated no
21	notable differences with negligible effect sizes.
22	Even when comparing the co-occurrence between super-recognisers and the participants
23	categorised as high performing judges of traits we found no effects (all $\chi^2 \le .28$, $\phi \le .03$). The same is
24	found when investigating the categorical super-matchers (all $\chi^2 \le .61$, $\phi \le .04$), and super-processors
25	(all $\chi^2 \le 3.48$, $\varphi \le .16$).

Overall, using a series of tests of varying statistical liberalism, we can consider our findings robust evidence that recognition and matching of faces and recognition of personality traits in faces are distinct abilities.

Table 2.

Correlations [95% CI] between the face processing tests and the accuracy of participants at judging the Big Five personality traits

		Face Proces	sing Tests	
	Raw so	cores	Transformed-to-	normal scores
Judged Trait	CFMT+	GFMT	CFMT+ ³	GFMT ³
Pearson's r correlat	ions			
Conscientiousness	.02 [05, .09]	01 [08, .07]	.02 [05, .09]	00 [08, .07]
Agreeableness	06 [13, .01]	06 [14, .02]	06 [12, .01]	06 [14, .01]
Neuroticism	.02 [06, .09]	.02 [05, .09]	.01 [06, .08]	.02 [05, .09]
Openness	01 [08, .07]	.01 [06, .09]	00 [08, .08]	.01 [06, .08]
Extraversion	.01 [06, .08]	02 [08, .06]	.01 [06, .07]	01 [08, .06]
Spearman's ranked	correlations			
Conscientiousness	.01 [07, .08]	.01 [06, .08]	.01 [07, .08]	.01 [06, .08]
Agreeableness	03 [10, .04]	06, [13, .01]	03 [10, .04]	06 [13, .02]
Neuroticism	00 [07, .08]	.02 [05, .09]	00 [07, .08]	.02 [05, .09]
Openness	00 [08, .07]	00 [05, .09]	00 [07, .08]	00 [07, .07]
Extraversion	.00 [07, .07]	.01 [06, .07]	.00 [07, .07]	.01 [06, .07]

Bold indicates non-zero overlap of 95% CI

1

2

3

4

5

The skewness for the raw scores of CFMT+ (-.92) and GFMT (-1.14) was reduced by raising the raw scores to the power of three. This changed the skewness for CFMT+³ (-.36) and GFMT³ (-.75)

Additional analyses controlling for age and sex of targets

1	Further to our planned analyses, a peer reviewer requested that we explore the potential
2	influence of age and sex of the targets on personality judgment accuracy. For example, as older adults
3	are generally more Conscientious (e.g., Donnellan & Lucas, 2008), it could be the case that accuracy
4	in judging Conscientiousness is not supported by facial morphometry, but by apparent age. In fact, in
5	our current sample of targets with diverse ages, we found that age was positively associated with
6	Conscientiousness ($r(50)$ = .44, 95% CI [.26, .61]), but not clearly associated with Agreeableness
7	$(r(50) =02, 95\% \ CI [27, .23])$, Neuroticism $(r(50) =21, 95\% \ CI [44, .03])$, Openness $(r(50) =21, 95\% \ CI [44, .03])$
8	.12, 95% CI [42, .37]) and Extraversion ($r(50)$ =25, 95% CI [49, .02]). There are also known sex
9	differences in Big Five scores (Schmitt, Realo, Voracek, & Allik, 2008) although we lack variability
10	in sex to test this specifically in our population.
11	In order to assess the effect of target age and sex on participant personality judgment
12	accuracy, we additionally conducted idiographic partial correlations. These are partial correlations
13	computed on the participant level, where each particular participants' judgments of the target stimuli
14	were correlated with the target's traits whilst controlling for the targets' age and sex. We can then
15	describe the performance of the sample in those partial correlations and test for differences from the
16	non-partial correlations.
17	We found that the partial correlations of accuracy were notably different from the standard
18	correlations above, highlighting the importance of age and sex of target in personality judgment
19	accuracy. The partial correlations were largely the opposite direction to the non-partial correlations. In
20	fact, all correlations between participants partial and non-partial accuracy rates were strongly
21	negatively correlated (all $r \le$ 86). For example, the average idiographic accuracy partial correlation
22	for Conscientiousness across the sample was negative ($M =11$, $SD = .13$) as opposed to the sample-
23	wide tendency for positive accuracy demonstrated above. Similarly, the accuracy partial correlations
24	for Openness was now generally negative ($M =13$, $SD = .12$). There was no notable sample-wide
25	partial correlation accuracy for Extraversion ($M =01$, $SD = .11$), Neuroticism ($M =04$, $SD = .13$)
26	and Agreeableness ($M = .03$, $SD = .13$) when controlling for age and sex of targets.

Overall this further analysis showed that age and sex of target were key communicative features of the targets. These features were related to the personality traits and the perceived traits of the targets and so were important for facilitating accurate judgments.

Discussion

In our large study of face recognition accuracy and trait judgment accuracy, we find *i*) substantial individual differences in personality judgment accuracy, with many displaying good ability, *ii*) wide individual differences in face recognition ability, with many showing better-than average ability and *iii*) convincingly, no evidence that these skills are correlated. This is in contradiction to our predictions based on the 'kernel of truth' hypothesis, but in line with the suggestion that face recognition ability is unrelated to other cognitive skills (Bobak et al., 2016). We do find evidence supporting the previous finding that the Big Five personality trait extraversion relates to face recognition ability (Lander & Pyarekar, 2015; Li et al., 2010), with a small but notable correlation in the largest sample to date. Additional analyses suggest that the age of the target person has an important role in facilitating accurate person perception.

Theoretically, the kernel of truth hypothesis of personality trait judgments would suggest that superior recognisers of faces are at an advantage for recognising traits from faces. Good facial memory is associated with a focus on face shape (Burton et al., 1999; Ellis et al., 1979), which has also been implicated in containing trait-relevant information (Little & Perrett, 2007; Kramer & Ward, 2010). The kernel of truth hypothesis would suggest that the recognition of these biometric qualities would lead to more accurate judgments of traits (Penton-Voak et al., 2006). With our findings that those with superior face recognition were not better at trait recognition, we may need to consider other theories of trait judgment accuracy from photographs of faces. We note that our participants were not inaccurate at detecting traits in general, demonstrating that the stimuli provided a suitable test of this skill. In fact, it appears that participants were making use of more general visual information from the targets, such as age and sex, for their judgments. However, trait judgments are not enhanced by superior face processing, (as measured using a face memory and a face matching test).

1 In our study, targets were asked to submit self-selected photographs to increase the available 2 (Funder, 2012) information for personality judgments. Zebrowtiz, Collins, and Dutta (1998) suggest 3 that individuals may change their appearance to be reflective of their personality (termed the 'Dorian Gray' effect), an alternative explanation for how stimuli based on faces may generate personality-4 5 relevant criteria. In their longitudinal research on appearance and personality, Zebrowitz et al. (1998) 6 found that women in their 50s had a more attractive appearance if they reported a more 'attractive' 7 personality (sociability) in their 30s. This increased facial attractiveness was attributed to increased 8 cosmetic use. Much like other Dorian Gray effect research (Feingold, 1992; Zebrowtiz, Voinescu & 9 Collins, 1996), there is evidence that how an individual self-presents could be indicative of their 10 personality. This would offer an answer as to how personality judgments from faces could be 11 possible, without reliance on facial morphometry. 12 Perhaps, in the case of our person judgment paradigm, there were non-biometric properties 13 available in the photographs that were preferentially used by the participants to reach their judgments. For example, additional analyses highlighted the importance of target age in accurate judgments. 14 15 Given that age is known to be related to personality traits, the apparent age of a face can act as a 16 relevant cue to personality. This is evident in our data, as the personality traits that were more 17 accurately at detected are those best known to vary with age, such as Conscientiousness (Donnellan & Lucas, 2008). As Funder proposes in the four stage Realistic Accuracy Model (2012), judgments of 18 19 personality are accurate when i) relevant behaviours are ii) available to be iii) detected and iv) 20 'utilized' for a judgment. Behaviours are relevant if they are known to correlate with personality (such as age). These are then made available for detection through the presentation of stimulus people (a 21 22 methodological consideration) which can then be utilized by participants to reach a judgment (giving 23 rise to individual differences in judges). This model also highlights the possibility that participants are not detecting the available facial morphometry and instead focusing on other information available in 24 25 the stimuli. Nevertheless, our results still suggest that there is no benefit of superior face recognition 26 on personality judgment accuracy.

One critique of our target presentations could be that there is a variety of information beyond
participant face shape that could be affecting perceptions of personality. Going forward, standardising
presentation of photographs could eliminate any cosmetic or grooming effects that may be
ameliorating personality judgment accuracy. This is the typical approach in experimental research to
exploring facial cues to traits. However, this is notably artificial and does not reflect everyday person
judgments. In fact, if research on kernel of truth requires abstract, artificial, presentations of
individuals, then it suggests this model is not applicable for explaining everyday person judgment
accuracy. Regardless of methodology, more research should focus on understanding the validity of the
kernel of truth hypothesis, by focusing on different individual differences in the characteristics of
judges.
Our results replicate extant work in personality and face recognition ability. Previous research
has identified that the personality traits Extraversion (Lander & Pyarekar, 2015; Li et al., 2010) and
social-anxiety (Davies et al., 2011; Megreya & Bindemann, 2013; see also Bobak et al., 2016) are
associated with face recognition ability. We find that Extraversion does correlate with face
recognition but Neuroticism did not. This could be due to the fact that the two Neuroticism questions
in the 10 item Big Five inventory do not contain a social component (I see myself as someone who
is relaxed, handles stress well and gets nervous easily; Rammstedt & John, 2007). This has been
suggested by others, who have cautioned against using short-form personality measures as they may
not capture all domains of the trait (Smith, McCarthy & Anderson, 2000). In our case, the 10 item Big
Five inventory allowed us to efficiently collect an overview of the key personality traits and replicate
the extraversion correlation in a larger sample. However, future research should continue to explore
socially-relevant anxiety and interpersonal behaviour as potential correlates for face recognition
ability.
We are mindful of constraints on the generality of our current paper (Simons, Shoda, &
Lindsay, 2017). Our study is reliant on volunteer participation for the face processing data, self-
selected photograph donation and personality judgment data aspects of the study. We do observe a

- 1 trend in that higher scoring face processors chose to engage with our study. Further, all three
- 2 participant groups of the study were primarily recruited from the UK. We can consider our large
- 3 dataset, with a broad range of ages and personalities, to be reasonably representative of individuals
- 4 within the UK who are interested in psychological research. This population is the same as those
- 5 typically used in personality judgment and face memory like our own. We suggest that caution should
- 6 be used when applying our results to other countries and languages, but highlight the relevance of our
- 7 work to similar face processing and personality judgment research.

Conclusions

8

9

10

11

12

13

14

15

This paper has explored the relationship between face recognition, personality trait judgment accuracy and personality. With our large sample size, we can convincingly suggest that there is no relationship between heightened trait and heightened face recognition. These results should be noted in applied (super-recogniser surveillance personnel may not be better at detecting threats in general) and theoretical research (the validity of the kernel of truth hypothesis) settings. Importantly, we find further evidence that extraversion is an important correlate of face memory ability.

_	
2	References
3	Albright, L., Kenny, D. A., & Malloy, T. E. (1988). Consensus in personality judgments at zero
4	acquaintance. Journal of Personality and Social Psychology, 55(3), 387-395.
5	doi:10.1037/0022-3514.55.3.387
6	Back, M. D., Schmukle, S. C., & Egloff, B. (2010). Why are narcissists so charming at first sight?
7	Decoding the narcissism-popularity link at zero acquaintance. Journal of Personality and
8	Social Psychology, 98(1), 132–145. doi:10.1037/a0016338
9	Berry, D. S. (1990). Taking people at face value: Evidence for the kernel of truth hypothesis. <i>Social</i>
10	Cognition, 8(4), 343-361. https://doi.org/10.1521/soco.1990.8.4.343
11	Bobak, A. K., Bennetts, R. J., Parris, B. A., Jansari, A., & Bate, S. (2016). An in-depth cognitive
12	examination of individuals with superior face recognition skills. Cortex, 82, 48-62.
13	doi:10.1016/j.cortex.2016.05.003
14	Bobak, A. K., Hancock, P. J. B., & Bate, S. (2016). Super-Recognizers in action: Evidence from face
15	matching and face memory tasks. Applied Cognitive Psychology, 30(1), 81-91. doi:
16	10.1002/acp.3170
17	Bobak, A. K., Pampoulov, P., & Bate, S. (2016). Detecting superior face recognition skills in a large
18	sample of young British adults. Frontiers in Psychology, 22(7), 1-16. doi:10.3389/
19	fpsyg.2016.01378
20	Borkenau, P., Brecke, S., Möttig, C., & Paelecke, M. (2009). Extraversion is accurately perceived after
21	a 50-ms exposure to a face. Journal of Research in Personality, 43(4), 703-706.
22	http://dx.doi.org/10.1016/j.jrp.2009.03.007
23	Boshyan, J., Zebrowitz, L. A., Franklin, R. G., Jr., McCormick, C. M., & Carré, J. M. (2013). Age
24	similarities in recognizing threat from faces and diagnostic cues. The Journals of
25	Gerontology, Series B: Psychological Sciences and Social Sciences, 69(5), 710-718.
26	doi:10.1093/geronb/gbt054

1	Brand, A., & Bradley, M. T. (2012). More voodoo correlations: when average-based measures inflate
2	correlations. The Journal of General Psychology, 139(4), 260-272.
3	doi:10.1080/00221309.2012.703711
4	Burton, A. M., White, D., & McNeill, A. (2010). The Glasgow Face Matching Test. Behavior
5	Research Methods, 42, 286–291. doi:10.3758/BRM.42.1.286
6	Burton, A. M., Wilson, S., Cowan, M., & Bruce, V. (1999). Face recognition in poor-quality video:
7	Evidence from security surveillance. Psychological Science, 10(3), 243–248.
8	doi: 10.1111/1467-9280.00144
9	Carre, J. M., & McCormick, C. M. (2008). In your face: facial metrics predict aggressive behaviour in
10	the laboratory and in varsity and professional hockey players. Proceedings of the Royal
11	Society B: Biological Sciences, 275(1651), 2651–2656. doi:10.1098/rspb.2008.0873
12	Carré, J. M., McCormick, C. M., & Mondloch, C. J. (2009). Facial structure is a reliable cue of
13	aggressive behavior. Psychological Science, 20(10), 1194–1198. doi:10.1111/j.1467-
14	9280.2009.02423.x
15	Christiansen, N. D., Wolcott-Burnam, S., Janovics, J. E., Burns, G. N., & Quirk, S. W. (2005). The
16	good judge revisited: individual differences in the accuracy of personality judgments. Human
17	Performance, 18(2), 123–149. doi:10.1207/s15327043hup1802_2
18	Davis, J. M., McKone, E., Dennett, H., O'Connor, K. B., O'Kearney, R., & Palermo, R. (2011).
19	Individual differences in the ability to recognise facial identity are associated with social
20	anxiety. PloS one, 6(12), doi:10.1371/journal.oone.0028800
21	Davis, J. P., Lander, K., Evans, R., & Jansari, A. (2016). Investigating predictors of superior face
22	recognition ability in police super-recognisers. Applied Cognitive Psychology, 30(6), 827-
23	840. doi: 10.1002/acp.3260
24	Deaner, R. O., Goetz, S. M. M., Shattuck, K., & Schnotala, T. (2012). Body weight, not facial width-
25	to-height ratio, predicts aggression in pro hockey players. Journal of Research in Personality,
26	46(2), 235–238. doi:10.1016/j.jrp.2012.01.005

1	DeGutis, J., Wilmer, J., Mercado, R. J., & Cohan, S. (2013). Using regression to measure holistic face
2	processing reveals a strong link with face recognition ability. Cognition, 126(1), 87-100. DOI
3	10.1016/j.cognition.2012.09.004
4	Donnellan, M. B., & Lucas, R. E. (2008). Age differences in the big five across the life span:
5	Evidence from two national samples. Psychology and Aging, 23(3), 558–566.
6	doi:10.1037/a0012897
7	Duchaine, B., & Nakayama, K. (2006). The Cambridge Face Memory Test: Results for neurologically
8	intact individuals and an investigation of its validity using inverted face stimuli and
9	prosopagnosic participants. Neuropsychologia, 44(4), 576-585.
10	DOI:10.1016/j.neuropsychologia.2005.07.001
11	Efferson, C., & Vogt, S. (2013). Viewing men's faces does not lead to accurate predictions of
12	trustworthiness. Scientific Reports, 3, 1047. doi: 10.1038/srep01047
13	Ellis, H. D., Shepherd, J. W., & Davies, G. M. (1979). Identification of familiar and unfamiliar faces
14	from internal and external features: Some implications for theories of face
15	recognition. Perception, 8(4), 431-439. DOI:10.1068/p080431
16	Feingold, A. (1992). Good-looking people are not what we think. <i>Psychological Bulletin</i> , 111(2), 304.
17	Funder, D. C. (1980). On seeing ourselves as others see us: Self-other agreement and discrepancy in
18	personality ratings. Journal of Personality, 48(4), 473-493. doi:10.1111/j.1467-
19	6494.1980.tb02380.x
20	Funder, D. C. (2012). Accurate personality judgment. Current Directions in Psychological Science,
21	21(3), 177-182. doi: 10.1177/0963721412445309Geniole, S. N., Denson, T. F., Dixson, B. J.,
22	Carré, J. M., & McCormick, C. M. (2015). Evidence from Meta-Analyses of the Facial
23	Width-to-Height Ratio as an Evolved Cue of Threat. PLOS ONE, 10(7), e0132726.
24	doi:10.1371/journal.pone.0132726

1	Germine, L. T., Duchaine, B., & Nakayama, K. (2011). Where cognitive development and aging
2	meet: Face learning ability peaks after age 30. Cognition, 118(2), 201-210.
3	DOI:10.1016/j.cognition.2010.11.002
4	Gómez-Valdés, J., Hünemeier, T., Quinto-Sánchez, M., Paschetta, C., de Azevedo, S., González, M.
5	F., González-José, R. (2013). Lack of Support for the Association between Facial Shape
6	and Aggression: A Reappraisal Based on a Worldwide Population Genetics Perspective. PLoS
7	ONE, 8(1), e52317. doi:10.1371/journal.pone.0052317
8	Gordon, D. S., & Platek, S. M. (2009). Trustworthy? The brain knows: Implicit neural responses to
9	faces that vary in dark triad personality characteristics and trustworthiness. Journal of Social,
10	Evolutionary, and Cultural Psychology, 3(3), 182. http://dx.doi.org/10.1037/h0099323
11	Gosling, S. D., Augustine, A. A., Vazire, S., Holtzman, N., & Gaddis, S. (2011). Manifestations of
12	personality in online social networks: self-reported Facebook-related behaviors and
13	observable profile information. Cyberpsychology, Behavior, and Social Networking, 14(9),
14	483-488. doi:10.1089/cyber.2010.0087
15	Haselhuhn, M. P., & Wong, E. M. (2011). Bad to the bone: facial structure predicts unethical
16	behaviour. Proceedings of the Royal Society B: Biological Sciences, 279(1728), 571–576.
17	doi:10.1098/rspb.2011.1193
18	Hehman, E., Flake, J. K., & Freeman, J. B. (2015). Static and Dynamic Facial Cues Differentially
19	Affect the Consistency of Social Evaluations. Personality and Social Psychology Bulletin,
20	41(8), 1123–1134. doi:10.1177/0146167215591495
21	Hehman, E., Leitner, J. B., Deegan, M. P., & Gaertner, S. L. (2013). Facial Structure Is Indicative of
22	Explicit Support for Prejudicial Beliefs. Psychological Science, 24(3), 289–296.
23	doi:10.1177/0956797612451467
24	Hirschmüller, S., Egloff, B., Schmukle, S. C., Nestler, S., & Back, M. D. (2015). Accurate judgments
25	of neuroticism at zero acquaintance: A question of relevance. Journal of Personality, 83(2),
26	221-228. doi:10.1111/jopy.12097

1	Jia, Y., Lent, L. V., & Zeng, Y. (2014). Masculinity, Testosterone, and Financial Misreporting.
2	Journal of Accounting Research, 52(5), 1195-1246. doi:10.1111/1475-679x.12065
3	Kocsor, F., & Bereczkei, T. (2017). First impressions of strangers rely on generalization of behavioral
4	traits associated with previously seen facial features. Current Psychology, 36(3), 385–391.
5	doi:10.1007/s12144-016-9427-1
6	Kolar, D. W., Funder, D. C., & Colvin, C. R. (1996). Comparing the accuracy of personality
7	judgments by the self and knowledgeable others. Journal of Personality, 64, 311-338.
8	doi:10.1111/j.1467-6494.1996.tb00513.x
9	Kosinski, M. (2017). Facial Width-to-Height Ratio Does Not Predict Self-Reported Behavioral
10	Tendencies. Psychological Science, 28(11), 1675–1682. doi:10.1177/0956797617716929
11	Kramer, R. S. S., & Ward, R. (2010). Internal facial features are signals of personality and health.
12	Quarterly Journal of Experimental Psychology, 63(11), 2273–2287.
13	doi:10.1080/17470211003770912
14	Lander, K., & Poyarekar, S. (2015). Famous face recognition, face matching and extroversion. <i>The</i>
15	Quarterly Journal of Experimental Psychology, 68(9), 1769-
16	1776. https://doi.org/10.1080/17470218.2014.988737
17	Latinus, M., & Taylor, M. J. (2005). Holistic processing of faces: Learning effects with Mooney
18	faces. Journal of Cognitive Neuroscience, 17, 1316–1327. doi:10.1162/0898929055002490
19	Latinus, M., & Taylor, M. J. (2006). Face processing stages: Impact of difficulty and the separation of
20	effects. Brain Research, 1123, 179–187. doi:10.1016/j.brainres.2006.09.031
21	Lefevre, C. E., Lewis, G. J., Perrett, D. I., & Penke, L. (2013). Telling facial metrics: facial width is
22	associated with testosterone levels in men. Evolution and Human Behavior, 34(4), 273-279.
23	doi:10.1016/j.evolhumbehav.2013.03.005
24	Letzring, T. D. (2008). The good judge of personality: Characteristics, behaviors, and observer
25	accuracy. Journal of Research in Personality, 42(4), 914–932. doi:10.1016/j.jrp.2007.12.003

1 Levesque, M. J., & Kenny, D. A. (1993). Accuracy of behavioral predictions at zero acquaintance: A 2 social relations analysis. Journal of Personality and Social Psychology, 65, 1178. 3 Li, J., Tian, M., Fang, H., Xu, M., Li, H., & Liu, J. (2010). Extroversion predicts individual 4 differences in face recognition. Communication and Integrative Biology, 3, 295-298. 5 http://dx.doi.org/10.4161/cib.3.4.12093 6 Little, A. C., & Perrett, D. I. (2007). Using composite images to assess accuracy in personality 7 attribution to faces. British Journal of Psychology, 98(1), 111–126. 8 doi:10.1348/000712606x109648 9 Ma, F., Xu, F. & Luo, X. (2015) Children's and adults' judgments of facial trustworthiness: The 10 relationship to facial attractiveness. *Perceptual and Motor Skills* 211. 179–98. doi: 11 10.2466/27.22.PMS.121c10x1 12 Megreya, A. M., & Bindemann, M. (2013). Individual differences in personality and face 13 identification. Journal of Cognitive Psychology, 25(1), 30-37. http://dx.doi.org/10.1080/20445911.2012.739153 14 Megreya, A. M., & Burton, A. M. (2008). Matching faces to photographs: Poor performance in 15 16 eyewitness memory (without the memory). Journal of Experimental Psychology: Applied, 17 14(4), 364-372. DOI: 10.1037/a0013464 Monin, B., & Oppenheimer, D. M. (2005). Correlated averages vs. averaged correlations: 18 19 Demonstrating the warm glow heuristic beyond aggregation. Social Cognition, 23(3), 257-20 278. doi:10.1521/soco.2005.23.3.257 Naumann, L. P., Vazire, S., Rentfrow, P. J., & Gosling, S. D. (2009). Personality Judgments Based on 21 22 Physical Appearance. Personality and Social Psychology Bulletin, 35(12), 1661–1671. doi:10.1177/0146167209346309 23 24 Özener, B. (2012). Facial width-to-height ratio in a Turkish population is not sexually dimorphic and is unrelated to aggressive behavior. Evolution and Human Behavior, 33(3), 169-173. 25 doi:10.1016/j.evolhumbehav.2011.08.001 26

1	Penton-Voak, I. S., Pound, N., Little, A. C., & Perrett, D. I. (2006). Personality judgments from
2	natural and composite facial images: More evidence for a "kernel of truth" in social
3	perception. Social Cognition, 24(5), 607-640. https://doi.org/10.1521/soco.2006.24.5.607
4	Rammstedt, B., & John, O. P. (2007). Measuring personality in one minute or less: A 10-item short
5	version of the Big Five Inventory in English and German. Journal of Research in Personality
6	41(1), 203–212. doi:10.1016/j.jrp.2006.02.001
7	Rezlescu, C., Duchaine, B., Olivola, C. Y., & Chater, N. (2012). Unfakeable Facial Configurations
8	Affect Strategic Choices in Trust Games with or without Information about Past Behavior.
9	PLoS ONE, 7(3), e34293. doi:10.1371/journal.pone.0034293
10	Richard, F. D., Bond, C. F., & Stokes-Zoota, J. J. (2003). One Hundred Years of Social Psychology
11	Quantitatively Described. Review of General Psychology, 7(4), 331–363. doi:10.1037/1089-
12	2680.7.4.331
13	Richler, J. J., Cheung, O. S., & Gauthier, I. (2011). Holistic processing predicts face
14	recognition. Psychological Science, 22(4), 464-471. DOI: 10.1177/0956797611401753
15	Robertson, D. J., Noyes, E., Dowsett, A. J., Jenkins, R., & Burton, A. M. (2016). Face recognition by
16	Metropolitan Police super-recognisers. PloS One, 11(2), e0150036-8. doi:
17	10.1371/journal.pone.0150036
18	Rule, N. O., Krendl, A. C., Ivcevic, Z., & Ambady, N. (2013). Accuracy and consensus in judgments
19	of trustworthiness from faces: Behavioral and neural correlates. Journal of Personality and
20	Social Psychology, 104(3), 409–426. doi:10.1037/a0031050
21	Russell, R., Duchaine, B., & Nakayama, K. (2009). Super-recognizers: People with extraordinary face
22	recognition ability. Psychonomic Bulletin & Review, 16, 252-257. doi:10.3758/PBR.16.2.252
23	Sanchez-Pages, S., Rodriguez-Ruiz, C., & Turiegano, E. (2014). Facial Masculinity: How the Choice
24	of Measurement Method Enables to Detect Its Influence on Behaviour. PLoS ONE, 9(11),
25	e112157. doi:10.1371/journal.pone.0112157

1	Satchell, L., Morris, P, Akehurst, L., & Morrison, E. (2017). Can judgments of threat reflect an
2	approaching person's trait aggression? Current Psychology. doi: 10.1007/s12144-016-9557-
3	5
4	Schmitt, D. P., Realo, A., Voracek, M., & Allik, J. (2008). Why can't a man be more like a
5	woman? Sex differences in Big Five personality traits across 55 cultures. Journal of
6	personality and social psychology, 94(1), 168. doi: 10.1037/a0014651Shakeshaft, N. G., &
7	Plomin, R. (2015). Genetic specificity of face recognition. Proceedings of the National
8	Academy of Sciences, 112(41), 12887-12892. https://doi.org/10.1073/pnas.1421881112
9	Simons, D. J., Shoda, Y., & Lindsay, D. S. (2017). Constraints on Generality (COG): A proposed
10	addition to all empirical papers. Perspectives on Psychological Science, 12(6), 1123–1128.
11	doi:10.1177/1745691617708630
12	Smith, G. T., McCarthy, D. M., & Anderson, K. G. (2000). On the sins of short-form development.
13	Psychological Assessment, 12(1), 102-111. doi:10.1037/1040-3590.12.1.102
14	Sommer, W., Hildebrandt, A., Kunina-Habenicht, O., Schacht, A., & Wilhelm, O. (2013). Sex
15	differences in face cognition. Acta Psychologica, 142, 62-73.
16	doi: 10.1016/j.actpsy.2012.11.001
17	Stirrat, M., & Perrett, D. I. (2010). Valid Facial Cues to Cooperation and Trust. <i>Psychological</i>
18	Science, 21(3), 349–354. doi:10.1177/0956797610362647
19	Stirrat, M., & Perrett, D. I. (2012). Face Structure Predicts Cooperation. <i>Psychological Science</i> , 23(7),
20	718–722. doi:10.1177/0956797611435133
21	Todorov, A., & Porter, J. M. (2014). Misleading First Impressions. <i>Psychological Science</i> , 25(7),
22	1404–1417. doi:10.1177/0956797614532474
23	Troscianko, T., Holmes, A., Stillman, J., Mirmehdi, M., Wright, D., & Wilson, A. (2004). What
24	happens next? The predictability of natural behaviour viewed through CCTV cameras.
25	Perception, 33(1), 87-101. doi:10.1068/p3402

1 Vander Molen, R. J., Kaplan, S., Choi, E., & Montoya, D. (2018). Judgments of the Dark Triad based 2 on Facebook profiles. Journal of Research in Personality, 73, 150–163. doi:10.1016/j.jrp.2017.11.010 3 Vazire, S. (2010). Who knows what about a person? The self-other knowledge asymmetry (SOKA) 4 5 model. Journal of Personality and Social Psychology, 98, 281-300. DOI: 10.1037/a0017908 6 Vazire, S., & Gosling, S. D. (2004). e-Perceptions: personality impressions based on personal 7 websites. Journal of Personality and Social Psychology, 87(1), 123-132. 8 http://dx.doi.org/10.1037/0022-3514.87.1.123 Wall, H. J., Taylor, P. J., & Campbell, C. (2016). Getting the balance right? A mismatch in interaction 9 demands between target and judge impacts on judgement accuracy for some traits but not 10 11 others. Personality and Individual Differences, 88, 66-72. 12 https://doi.org/10.1016/j.paid.2015.08.037 13 Wang, R., Li, J., Fang, H., Tian, M., & Liu, J. (2012). Individual differences in holistic processing predict face recognition ability. Psychological Science, 23(2), 169–177. DOI: 14 10.1371/journal.pone.0058253 15 16 White, D., Norell, K., Phillips, P. J., & O'Toole, A. J. (2017). Human factors in forensic face 17 identification. In Handbook of Biometrics for Forensic Science (pp. 195-218). Springer International Publishing. 18 White, D., Phillips, P. J., Hahn, C. A., Hill, M., O'Toole, A. J., & White, D. (2015). Perceptual 19 20 expertise in forensic facial image comparison. Proceedings of the Royal Society B: Biological Sciences, 282, 20151292. DOI: 10.1098/rspb.2015.1292 21 Whitehouse, A. J. O., Gilani, S. Z., Shafait, F., Mian, A., Tan, D. W., Maybery, M. T., ... Eastwood, 22 P. (2015). Prenatal testosterone exposure is related to sexually dimorphic facial morphology 23 24 in adulthood. Proceedings of the Royal Society B: Biological Sciences, 282(1816), 20151351.

doi:10.1098/rspb.2015.1351

1	Wilmer, J. B., Germine, L., Chabris, C. F., Chatterjee, G., Williams, M., Loken, E., & Duchaine, B.
2	(2010). Human face recognition ability is specific and highly heritable. Proceedings of the
3	National Academy of Sciences, 107(11), 5238-5241. https://doi.org/10.1073/pnas.0913053107
4	Wong, E. M., Ormiston, M. E., & Haselhuhn, M. P. (2011). A Face Only an Investor Could Love.
5	Psychological Science, 22(12), 1478–1483. doi:10.1177/0956797611418838
6	Zebrowitz, L. A., Collins, M. A., & Dutta, R. (1998). The relationship between appearance and
7	personality across the life span. Personality and Social Psychology Bulletin, 24(7), 736-749.
8	https://doi.org/10.1177/0146167298247006
9	Zebrowitz, L. A., Voinescu, L., & Collins, M. A. (1996). "Wide-Eyed" and "Crooked-Faced":
10	determinants of perceived and real honesty across the life span. Personality and Social
11	Psychology Bulletin, 22(12), 1258-1269. http://dx.doi.org/10.1177/01461672962212006
12	Zhu, Q., Song, Y., Hu, S., Li, X., Tian, M., Zhen, Z., & Liu, J. (2010). Heritability of the specific
13	cognitive ability of face perception. Current Biology, 20(2), 137-142. doi:
14	10.1016/j.cub.2009.11.067
15	Zilioli, S., Sell, A. N., Stirrat, M., Jagore, J., Vickerman, W., & Watson, N. V. (2014). Face of a
16	fighter: Bizygomatic width as a cue of formidability. Aggressive Behavior, 41(4), 322–330.
17	doi:10.1002/ab.21544
18	
19	
20	
21	
22	

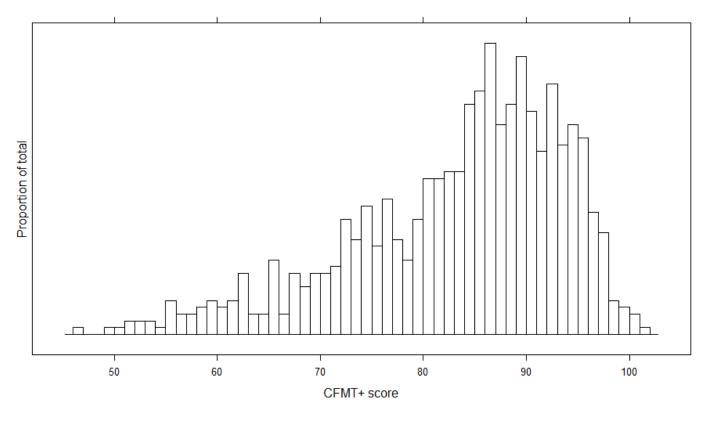


Figure 1. The skewed distribution of Cambridge Face Memory Test: Extended in our sample.

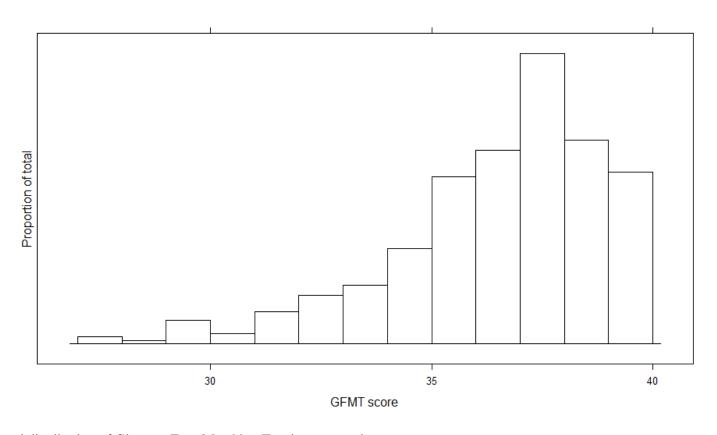


Figure 2. The skewed distribution of Glasgow Face Matching Test in our sample.

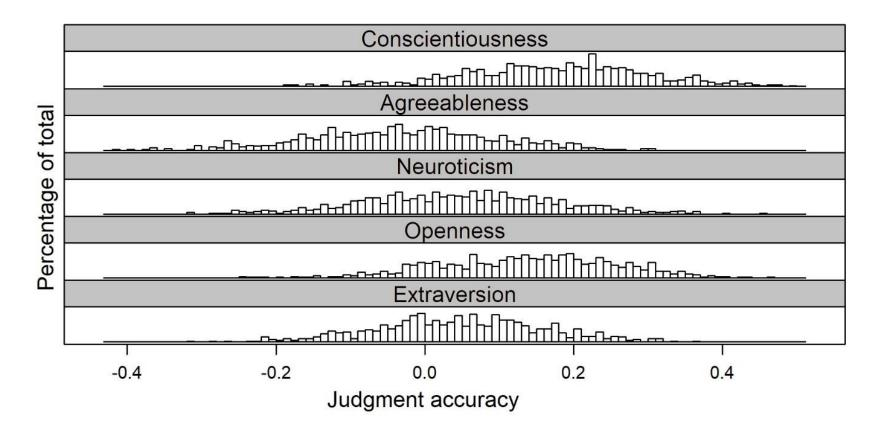


Figure 3. Histograms with equalised axes for the accuracy of our sample at judging Conscientiousness, Agreeableness, Neuroticism, Openness and Extraversion. Note that r=0 represents no accuracy, r>0 is more accurate and r<0 is more inaccurate responding.